

International Journal of Humanities Social Science and Management (IJHSSM)Volume 4, Issue 2, Mar.-Apr., 2024, pp: 1518-1521www.ijhssm.org

Health Monitoring System

Kunal Narwade¹, Ujef Shaikh², Prof. Manoj Sonune³

³Assistant Professor, Department of Electronics and Telecommunication JSPM's Bhivarabai Sawant Institute of Technology and Research, Wagholi, Pune, India, 412207

Date of Submission: 09-04-2024

Date of Acceptance: 23-04-2024

ABSTRACT

In recent years, the demand for real-time health monitoring systems has surged due to increased awareness of health issues and the necessity for remote health management. The primary objective of the work present in this paper is to create an integrated health monitoring system utilizing Raspberry Pi Pico w and cloud connectivity. The system will monitor essential health parameters such as heart rate and oxygen level, alcohol level, and body temperature. The system architecture integrates three primary sensors: heart rate, alcohol, and temperature sensor, all linked to a Raspberry Pi Pico w. Acting as the central processing unit, the Raspberry Pi Pico w collects, processes, and transmits sensor data to the cloud server. Cloud connectivity facilitates remote monitoring and data access. Sensor data is securely transmitted to the cloud server using HTTP protocols. A webpage will present real-time health data from the cloud server, enabling users to conveniently monitor their health status remotely from any internet-connected device.

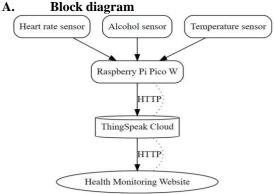
KEYWORDS: Raspberry Pi Pico w, Heart rate, alcohol, Temperature, HTTP.

I. INTRODUCTION

The integration of IoT and advanced sensor technology has significantly impacted healthcare, leading to innovative health monitoring systems. These systems utilize state-of-the-art sensors to track essential health parameters like heart rate, oxygen level, alcohol level, and body temperature in real time.MAX30102 sensor used for measurement of heart rate and oxygen level, MQ-3 sensor is used for Alcohol measurement, DS18B20 sensor is used body temperature measurement. The data collected by these sensors is sent to the cloud for storage and analysis, with the processed information displayed on a webpage accessible from any internet- connected device. This approach offers a comprehensive solution for continuous and remote health monitoring, addressing the growing demand for accurate and convenient health metric

tracking. The integration of cloud connectivity enhances the system's accessibility, enabling seamless data sharing and analysis. The webpage provides users with an intuitive platform for realtime health status monitoring, supporting proactive health management and facilitating timely interventions when necessary. This paper represents a significant step towards developing cost-effective, scalable, and user-friendly health monitoring systems, with the potential to transform healthcare delivery and empower individuals to take charge of their well- being. the rising reliance on remote healthcare and telemedicine mandates robust remote monitoring solutions. By integrating Raspberry Pi pico w and cloud connectivity, this system facilitates remote data collection, storage, and catering to individuals requiring analysis, continuous monitoring but lacking frequent inperson medical access. Additionally, the data's presentation on a webpage improves accessibility, enabling users and healthcare providers to access real-time health information from anywhere. This fosters timely interventions and personalized healthcaremanagement strategies.







| Impact Factor value 7.52 |



The above block diagram illustrates a system where various sensors like heart rate and oxygen level Alcohol, and Body temperature sensor is connected to raspberry Pi Pico w, and the sensed data is sent on ThingSpeak cloud and the data is fetched and displayed on health monitoring webpage.

B. Working

A health monitoring system using Raspberry Pi Pico w involves connecting sensors like a heart rate sensor, alcohol sensor, and temperature sensor to the Raspberry Pi Pico w. The sensors capture data related to heart rate and oxygen level, alcohol levels, and temperature. The Raspberry Pi Pico w processes this data and sends it to the ThingSpeak cloud platform using its internet connectivity capabilities. ThingSpeak then stores and manages the data received from the Raspberry Pi Pico w. A website can be set up to retrieve this data from ThingSpeak and display it in a userfriendly format, allowing users to monitor their health parameters remotely and in real-time.

III. DESIGN

The design of the system involves integrating several sensors to raspberry pi pico w to fetch and process data on ThingSpeak cloud and data is displayed on Health Monitoring Webpage.

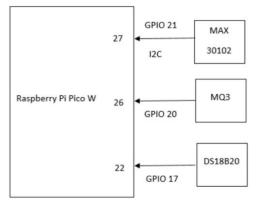


Fig.2 Design of the system

Raspberry pi pico w: The raspberry pi pico acts as a central processing unit. The sensors are connected to Raspberry pi pico. We have used in built wifi module to connect to the cloud.

DS18B20(Temperature sensor): The DS18B20 is used for human body temperature measurement. This sensor sends digital data. The temperature sensor is connected to raspberyypi pico w at pin 22(GP17).The pin 22 is the general purpose pin. **MAX30102(Heart rate sensor):** The MAX30102 is a pulse oxymetry which is used for heart rate measurement. The pulse oxymetry uses I2C interface for communication so it is connected to raspberry pi pico w at pin 27(GP21). The I2C interface is used for serial communication.

MQ-3(Alcohol sensor): The MQ-3 sensor is the alcohol sensor which is used for measurement of Alcohol concentration. The MQ-3 is connected to raspberry pi pico w at pin 26(GP20).The pin 26 is the general purpose pin.

IV. RESULTS

The implemented health monitoring system has proven effective in collecting and transmitting real- time data. It accurately captured and transmitted heart rate, alcohol levels, and body temperature readings to a cloud server. Using a web-based interface, users can easily access and visualize this health data, enabling remote monitoring and timely interventions. These results indicate the feasibility and functionality of the integrated system in supporting proactive health management and remotehealthcare services.

Below image shows the Hardware implementation of project which includes various sensors like heart rate, alcohol, temperature sensors are connected to raspberry pi pico:



Fig.3 Hardware implementation of a system

Below image shows the sensed data from raspberry pi pico and visualize and stored on Thing Speak Cloud.

This visualized chart includes data of various sensors like Temperature, Heart rate, Alcohol sensor.



International Journal of Humanities Social Science and Management (IJHSSM) Volume 4, Issue 2, Mar.-Apr., 2024, pp: 1518-1521 www.ijhssm.org



Fig.4 ThingSpeak Cloud integration with Raspberrypi pico w

Below image shows the Health Monitoring Webpage where the data which is fetched from ThingSpeak Cloud which was sent by Raspberry Pi Pico To Thing Speak.

Read analog value from sensorsensor_value = adc.read_u16() # Convert analog value to alcohol concentration (ppm) alcohol ppm sensor value * = CALIBRATION FACTOR return alcohol_ppmwhile True: alcohol ppm = read alcohol level() print("Alcohol Concentration: {:.2f} ppm".format(alcohol_ppm)) ds_sensor.convert_temp() time.sleep_ms(750) max_IRQ = adc1.read_u16() print("max_IRQ: {:.2f} ".format(max_IRQ)) heart_rate = random.uniform(60, 100) #Random Number between 20 and 25 heart rate = round(heart rate, 0) if max IRQ >42000: heart_rate=heart_rate

else: heart_rate=0 print("heart_rate: {:.2f} ".format(heart_rate))for rom in roms: tempC = ds_sensor.read_temp(rom) print('temperature :', "{:.2f} °C".format(tempC)) print()

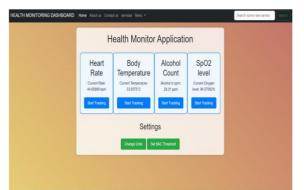


Fig.5 Health Monitoring Webpage where ThingSpeak data is displayed.

SOURCE CODE FOR CONNECTINGSENSORS TO RASPBERRYPI PICO W:

import machine, timeimport onewire import ds18x20 import network import urequests def read_alcohol_level():

Function to read alcohol level from MQ-3 sensor Returns:

Alcohol concentration in parts per million (ppm)"""

V. CONCLUSION

The efficacy of the health monitoring system, as shown by the results obtained, lays in its data collection and transmission real-time capabilities. Accurate readings of heart rate, alcohol levels, and body temperature were successfully captured and transmitted to the cloud server. Accessing and visualizing this health data is made easy through a user-friendly web-based interface, enabling remote monitoring and timely interventions. These findings highlight the feasibility and functionality of the integrated system in supporting proactive health management and remote healthcare services.

REFERENCES

[1]. Jamil Abedalrahim Jamil Alsayaydeh, Mohd Faizal bin Yusof, Muhammad Zulhakim Bin

> Abdul Halim, Muhammad Noorazlan Shah Zainudin, Safarudin Gazali Herawan, "Patient Health Monitoring System Development using ESP8266 and Arduino with IoT Platform", (IJACSA) International Journal of Advanced Computer Science and Applications,2023

[2]. Ms. Priyanka More, Mr. Adesh Gadekar, Mr. Devashish Kukade, Mr. Aaditya Komerwar, Prof. Jagruti Wagh, "IOT Based Health



Monitoring System", International Journal for Research in Applied Science & Engineering Technology (IJRASET), Volume 10 Issue XI Nov 2022.

- [3]. Chandramohan Dwivedi, Ms. Shweta Singh, "Health Monitoring System in Emergency Using IoT: A Review", International Research Journal of Engineering and Technology (IRJET), Volume: 09 Issue: 04, Apr 2022.
- [4]. Mohit Yadav, Aditya Vardhan, Amarjeet Singh Chauhan, Sanjay Saini, "IOT BASED HEALTH MONITORING SYSTEM", International Journal of Creative Research Thoughts(IJCRT), Volume 10, Issue 1, January 2022
- [5]. Sharanbasappa Sali1, Dr. Parvathi C. S.2, "Real Time Health Monitoring System Using IoT", International Journal of Creative Research Thoughts(IJCRT), Volume 9 Issue 4,

April 2021.

- [6]. Prajjwal Soam, Prateek Sharma, Neeraj Joshi, "Health Monitoring System using IoT: A Review", International Conference of Advance Research and Innovation (ICARI),2020
- [7]. Prajoona Valsalan, Tariq Ahmed Barham Baomar, Ali Hussain Omar Baabood, "IOT BASED HEALTH MONITORING SYSTEM", Journal Of Critical Reviews, Vol 7, Issue 4, 2020.
- [8]. R. Alekya, Neelima Devi Boddeti,K.,Salomi Monica, Dr.R. Prabha, Dr.V. Venkatesh., "IoT based Smart Healthcare Monitoring Systems: A Literature Review", European Journal of Molecular & Clinical Medicine, Volume 7, Issue 11, 2020.
- [9]. M. Saranya, R. Preethi, M. Rupasri Dr.S.Veena, "A Survey on Health Monitoring System by using", International Journal for Research in Applied Science & Engineering Technology (IJRASET), Volume 6 Issue III, March 2018